











#### ClicWall: time-saving, easy-to-install click panels.

**ClicWall**® is UNILIN's revolutionary wall-cladding system using patented Uniclic technology, enabling you to fit your **ClicWall**® with consummate ease and up to 5 times faster than more traditional wall-cladding systems. What is more, once fitted, no further finishing is required. As such, **ClicWall**® brings a time-saving, durable and virtually seamless solution that is perfectly suited for larger wall surfaces and accent applications.

The **ClicWall®** system consists of high floor-to-ceiling panels that are 60 cm in width on an MDF base. The system is also available as boards for made-to-measure furniture applications. The low-maintenance top layer is scratch-resistant, colourfast and washable. **ClicWall®** combines unrivalled ease of installation with a contemporary aesthetic. Courtesy of the wide range of colours, designs and accessories, you can rest safe in the knowledge you'll get a perfect finish.



**ClicWall**® is environment-friendly, thanks to the use of PEFC-labelled wood varieties.















t installation click system

resistant to water splashes

scratch-resistant easy to cl







#### ClicWall® Deco, the ultimate wall-cladding system to be finished as you prefer.

**ClicWall®Deco** gives professionals the leeway to finish wall panels entirely to choice.

This wall-cladding system is based on the existing version of **ClicWall**®.

However, instead of the familiar design coat, this MDF panel comes with a paint grade layer, allowing you to embellish **ClicWall®Deco** panels using paint, textile sheet, wall paper and even digital print!

All of which means ClicWall®Deco is quickly fitted whilst enabling you to lend your panels the finishing touch of your choice. Not to mention the fact that you are avoiding dirt and wet plastering.



**ClicWall®Deco** is environment-friendly, thanks to the use of PEFC-labelled wood varieties.

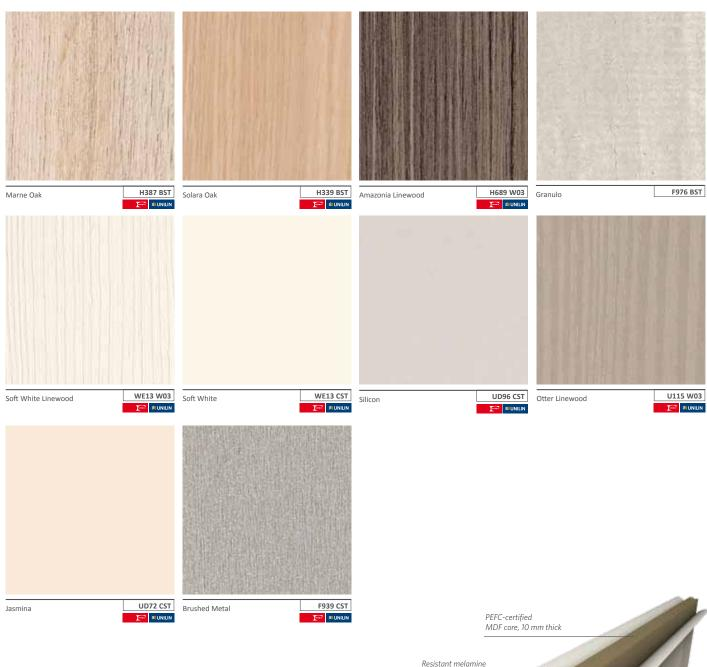




fast installation










Colour match with HPL & MFC products available from the Formica  $^{\rm @}$  Unilin Collection

Surface structures


CST = softpearl - BST = topmat - W03 = structured Linewood





# **Clicwall**, instant finishing.

- Very fast installation
- Easy installation due to patented interlocking system
- Virtually seamless design
- Wood décor or uni-colours of your choice
- "Dry" installation no additional finishing required!



















fast installation

click system

virtually seamless

UV-resistant

easy to clean

also available in fire category B



## Clicwall Deco, choose your own finishing.

- Very fast installation
- Easy installation due to patented interlocking system
- Totally seamless design
- Finishing as per your choice: painting, wallpapering or digital printing



Paint



Textile sheet



Wall Paper



Digital print - infinite possibilities









fast installation

click system

instant decoration



## **Clicwall Fire Retardant**, fire-resistant walls.

- Fire retardant ClicWall
- All the advantages and identical finishing of ClicWall
- Certificate Euro Class B-S2-D0
- Meets the most stringent fire safety requirements











## **Technical product specifications**

10 mm MDF panels, PEFC-certified, both sides finished with a strong melamine coating (Clicwall) or primer coating (Clicwall Deco). 2 long sides with Uniclic® profile, 2 head sides. Fire retardant mdf category B-S2-D0 (Clicwall FR).

#### **Dimensions**

2785 x 618 x 10 mm (gross) 2785 x 600 x 10 mm (net)



#### In stock

10 colours available from stock Other colours, substraits or dimensions on request

### **Packaging**

2 panels/pack


3,44 m<sup>2</sup> gross / 3,34 m<sup>2</sup> net


### **Accessories**

- Flexible indoor and outdoor corner profiles with matching décor
- Aluminium outdoor corner profile with minimalist design
- · Paintable skirting board: With Incizo technology, you can cut to any desired height
- · Skirting board with matching décor



### **Possible substructures**







Metal substructure

Wooden substructure

Wooden frame

Wooden slates directly on the wall

Combined substructures are also an option.

## Possible fixing systems



Screws

Note: screws preferably 3.5 mm 3.5 x 16 mm (or longer)

Staples





Glue with powerful elastic glue kit

For installation instructions and technical specifications, please refer to **www.clicwall.com** 



