





RIVA ribbed panel

The RIVA & VERIA surfaces with the delicate semi-circular rods are perfect for impressive furniture and interior design.

Our company philosophy is based on high quality products and absolute customer satisfaction. Flexibility is our strength. Whether it be standard or cut to size, raw or lacquered, small or big orders, our flexibility will meet your needs.





VERIA ribbed panel

Our products are being used in the furniture, store and display industries, interior architecture, yachts and camper interiors and also in private applications.

The application possibilities are almost unlimited.


AREAS OF APPLICATION:


- Wallcladdings
- Furniture Fronts
- Design applications
- Door Fronts
- Ceilings
- Counter Fronts...etc

PROCESSING POSSIBILITIES:


- Sawing
- Drilling
- Milling
- Edging







Bamboo dark



RIVA and VERIA panels are a natural wood product, therefore natural color and/or structural variations in the wood surface may apply. This does not constitute as a reason for complaint. The reproduction of colors can vary depending on the output device. The illustrations are not colour binding and partially reduced or enlarged in size.

DESCRIPTION


RIVA and VERIA panels are available in a 3mm 'Flex' option which can be mounted on to curved or flexible surfaces.

RIVA & VERIA panels with 10mm or 19mm thicknesses are backed onto an MDF core panel, with the reverse side veneered with same wood type as the front face of the panel. The surface of the panels is raw, sanded and ready for finishing.

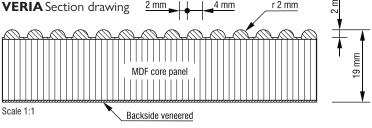
Other core panel types (Chipboard, Plywood, Lightwood or other instead of MDF) and other thicknesses are available on request.

Tailor-made panels for door fronts or wall claddings and panels with edge-banding, drill holes and surface finishings are also available on request (MOQ 50 sqm).

The RIVA and VERIA composite panels are not tested for fire protection and are only suitable for the dry indoor use.



RIVA Section drawing 7,5 mm r 4 mm MDF core panel Scale 1:1 Backside veneered VERIA Section drawing 2 mm 4 mm r 2 mm



Example sketch using panels with 19 mm thickness

AVALABLE STANDARD DIMENSIONS

Sizes (Length x Width):

2,500mm x 600mm 2,500mm x 1,200mm

Sizes (only Bamboo): 2,400mm x 600mm 2,400mm x 1,200mm

Thicknesses:

3mm, 10mm, 19mm

Structure direction:

The direction of the ribbed surface is lengthwise on 2,500mm panel (bamboo 2,400mm)
The direction of the ribbed surface is also available across the width of the panel on 600mm and 1,200mm panel widths.

AVALABLE WOOD SPECIES

Wood species:

HDF/MDF raw
Bamboo dark
Beech (FINELINE)
Beech (steamed)
Euro Oak
Am. Maple
Am. Cherry
Oak choco (FINELINE),
Am. Walnut
Other wood species on
request

What is FINELINE Veneer?

FINELINE veneer is made of reconstructed and industrially manufactured sliced veneer. The use of FINELINE veneers delivers higher product quality and ensures better colour consistency.

SURFACE TREATMENT POSSIBILITIES:

- · staining
- varnishing
- waxing, oiling





Your local Partner:



DEPOT INFORMATION

BIRMINGHAM

Dudley Road, Oldbury, West Midlands, B69 3DA T: 0121 552 7788 E: birmingham@laver.co.uk

BRADFORD

Canal Road, Bradford, BD2 1AR T: 01274 732861 E: bradford@laver.co.uk

BRISTOL

Brabazon Hangar, West Bay, Filton Bristol, BS34 7QS T: 0117 312 1160 E: bristol@laver.co.uk

HULL

Crowle Street, Hull, HU9 1RH T: 01482 761 220 E: hull@laver.co.uk

KIDDERMINISTER

Firs Trading Estate, Oldington Lane, Kidderminster, DY11 7QN T: 01562 66 557 E: kidderminster@laver.co.uk

FFDS

Pontefract Road, Stourton, Leeds, LS10 1SW T: 0113 270 4086 leeds@laver.co.uk

LONDON BOREHAMWOOD

Chester Road, Hertsmere Industrial Park Borehamwood, Hertfordshire, WD6 1WS T: 01923 336 666 E: borehamwood@laver.co.uk

LONDON RAINHAM

124 New Road, Rainham, Essex, RM13 8RS T: 01708 529 500 E: london@laver.co.uk

MANCHESTER

Liverpool Road, Cadishead, Manchester, M44 5BZ T: 0161 777 9000 E: manchester@laver.co.uk

NORTH EAST

Wagonway Road, Hebburn Tyne & Wear, NE31 1SP T: 0191 428 6666 E: newcastle@laver.co.uk

READING

Basingstoke Road, Reading, RG2 0QN T: 0118 975 1100 E: reading@laver.co.uk

SHEFFIELD CENTRAL

Little London Road, Heeley, Sheffield, S8 0UH T: 0114 255 7341 E: sheffieldcentral@laver.co.uk

SHEFFIELD MOSBOROUGH

Sheffield Mosborough, Olympic Sawmills Oxclose Park Road North, Sheffield, S20 8GN T 0114 276 4700 E: sheffield@laver.co.uk