

**OUTDOOR & DIY TIMBER** 



#### Welcome to the Richard Burbidge Professional Product Guide.

At Richard Burbidge we have been dedicated to the design, manufacture and supply of timber products for more than 150 years. Today we have an inspiring range of outdoor timber products designed to transform your outdoor spaces with minimum effort. Everything we make is carefully constructed to be easy to fit with the maximum finished effect. We also have a team of specialist advisors available to help with planning, estimating and fitting as necessary to ensure a superb result every time.



#### Contents

Environment	4
Fransformations	6
OUTDOOR	
Fraditional	9
Classic	10
Contemporary	11
PORCHES & CANOPIES	
Porches & canopies	12
FUSION® OUTDOOR	
-usion® systems	14
Fusion® Juliette balconies	14
DIY TIMBER	
PSE handy packs	17
Solid pine boards	18
Sawnwood	18

Front cover: Traditional Sunburst Panel. Main picture: Traditional Colonial. Left top: Apex porch canopy. Left bottom: Step Kit.\_

### Crafting timber products sustainably

At Richard Burbidge we feel privileged to work with this incredible natural resource every day and will always champion supporting sustainable timber production.

We are proud to hold an extensive list of environmental and sustainable accreditations and are extremely careful about where we source our timber from. A large majority of our timber is FSC® certified or PEFC certified. These certifications promote environmentally appropriate, socially beneficial and economically viable management of the world's forests. Please ask for FSC® and PEFC certified products.

As members of the Timber Trade Federation (TTF), we operate under a strict Environmental Code of Conduct, always ensuring our timber is fit for purpose and meets local and international legal regulations.

We are committed to constructing all of our products sustainably, we produce a large selection of our timber products at our own mill in Chirk, North Wales. We're also extremely proud of our ISO 14001 Environmental Management Systems certification, which demonstrates that we operate a business taking into account minimising our environmental impacts.

Wood is a complex and unique product; by taking the time to replenish and refinish wood, it can last a lifetime. At Richard Burbidge we are always championing and supporting sustainable timber sourcing and production. We continue to deliver on our promise to give our customers the most eco-friendly and environmentally viable selection of timber products.




















#### **TRANSFORMATIONS**

#### by Richard Burbidge

#### Turn ordinary into inspirational

Bring your outdoor living space to life with our innovative products. . Create a whole new look with functional yet decorative balustrades in both traditional and super contemporary styles; porch canopies, Juliette balcony rails and a versatile range of DIY timber completes the range. You'll also find useful advice on fitting, finishing and maintenance to help you choose the best options and achieve the perfect result.

#### **HERITAGE**

We've been supplying precision crafted materials to discerning craftsmen for over 150 years

#### **STYLE**

We work with leading trend analysts and designers to ensure that our products remain at the cutting edge

#### **DETAIL**

You can be confident that everything we supply is exact in design and manufacture





Left: Traditional Sunburst Panel. Above left: DIY Timber Sawnwood. Above right: Traditional Colonial,



## OUTDOOR BALUSTRADES Innovative design + robust construction

More than ever, the outdoors is an extension of our living space. With Richard Burbidge Outdoor Balustrades, plain decked areas can become warm and welcoming places to relax, safe enclosed play areas and a beautiful feature all year round.

- Classic, contemporary and traditional designs
- Designed for easy construction
- Built to withstand the Great British weather

Above: Traditional outdoor with square baluster

#### Traditional Balustrades

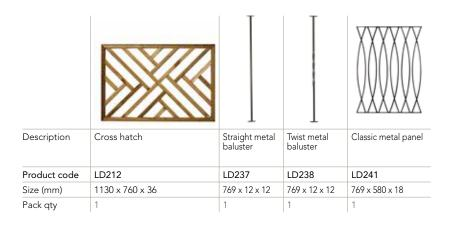
#### Traditional handrails & baserails

					×
Description	Traditional multi purpose rail	Large traditonal handrail with fillet	Large traditional baserail	Multi-purpose rail	Baserail support bracket
Product code	LD201C	LD265	LD246	LD264	LD244
Size (mm)	1800 x 32 x 66	2400 x 68 x 68	2400 x 32 x 68	3600 x 35 x 62	182 x 89 x 15
Pack qty	1	1	1	1	6

#### Traditional balusters and panels



#### Outdoor balustrade fixings





#### Traditional newels



All of our outdoor timber products are treated to UC3 U, other than LD254 which is treated to UC4. \*Only suitable for use with LD265 and LD264

#### Classic Square & Metal Balustrades

#### Classic handrails & baserails

Description	L rail	Flat capping rail
Product code	LD259	LD220
Size (mm)	2400 x 58 x 68	2400 x 27 x 115
Pack qty	1	1

#### Classic balusters



## Classic newels Square newel LD224 1375 x 82 x 82

#### Classic Glass & American Outdoor

#### Classic handrails & baserails

Description	Glass panel carrying rail*	American rail**	Flat capping rail
Product code	LD263	LD206	LD220
Size (mm)	2400 x 68 x 40	1800 x 27 x 120	2400 x 27 x 115
Pack qty	1	1	1

#### Classic balusters and panels



#### Classic newels



#### Contemporary Balustrades

#### Contemporary rails



#### Contemporary fixings

Rail to newel bracket - rake	Rail to newel bracket - landing
LD558	LD559
N/A	N/A
2	2

#### Contemporary balusters and panels



#### Contemporary newels



#### **Treated Outdoor**

#### Treated softwood structural components

	-	Y		
Description	35° cut string for 3 steps	35° cut string for 5 steps	Ball cap	Patrice cap
Product code	LD402	LD403	LD203	LD204
Size (mm)	1000 x 48 x 260	1674 x 48 x 260	95 x 75 x 75	120 x 120
Pack qty	1	1	1	1



## PORCHES & CANOPIES Stylish additions + simplified construction

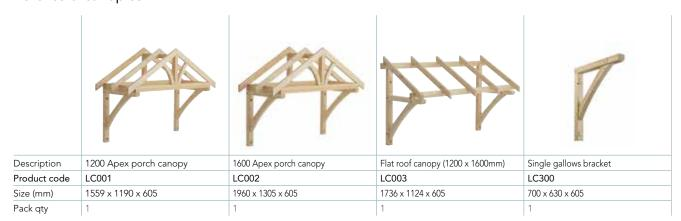
Richard Burbidge make it easy to give a front door a little more kerb appeal, with our stylish and innovative timber porch canopy and accessory kits. There's no need to design or make precise joinery cuts and each component is even pre-drilled.

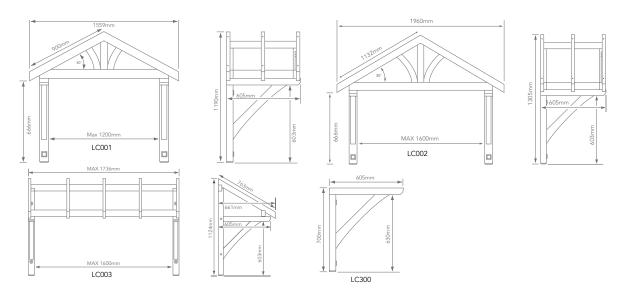
- Classic, contemporary and traditional designs
- Designed for easy construction
- Built to withstand the Great British weather

Above: Apex porch canopy

#### Porches & Canopies

#### Porches & canopies






#### Accessories





Above: Flat roof canopy.



## FUSION® OUTDOOR Modern styling + design flexibility

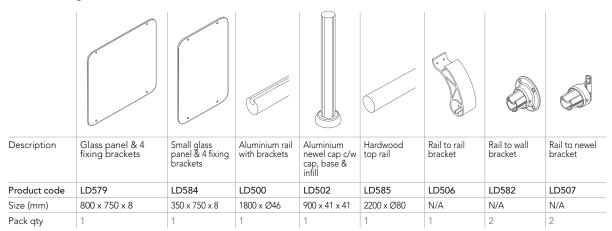
Visually stunning and easy to install, Fusion® Outdoor injects contemporary style into any outdoor living area. Based on a distinctive union of timber handrails and modern aluminium components, completed with 8mm clear toughened safety glass panels.

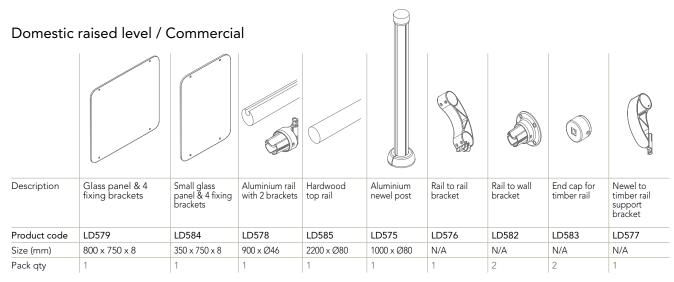
- Classic, contemporary and traditional designs
- Designed for easy construction
- Built to withstand the Great British weather

Above: Fusion® Glass

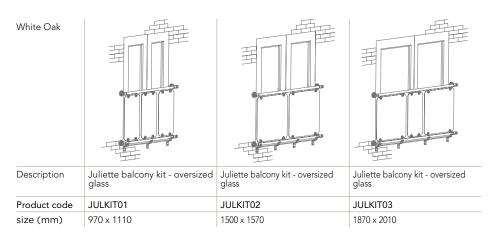
#### Fusion® systems

#### Domestic ground level





#### Fusion® Juliette balconies





Above: Fusion® Juliette Balcony



#### **DIY TIMBER**

#### Contemporary features + bright thinking

The ideal combination of quality panels and strip wood that will provide the ingredients for DIY achievement. Selected timbers and precision machining are the key to a successful project, and that's what we provide.

- Useful range of sizes
- Timber carefully selected to minimise faults

Above: Solid Redwood Pine Boards

Pack qty

10

10

6

6

4

4

4

4

4

3

4

4

4

3 3

3

3

#### **PSE Handy Packs**

Handy Packs are shrinkwrapped and barcoded multiple packs. Each piece is individually barcoded so packs can be split for retail. PSE or Planed Square Edge timber is a smooth, machined square section of timber used where a neat, clean finish is required. Available in a variety of sizes.

	Code	Size (mm)	Pack qty		Code	Size (mm)	
12mm Thick PSE Handy P	ack			21mm Thick PSE Handy F	ack		
Whitewood Pine	54395	12 x 21 x 2400	12	Whitewood Pine	52091	21 x 21 x 1800	
	50095	12 x 34 x 1800	8		52092	21 x 21 x 2400	
	50096	12 x 34 x 2400	8		52290	21 x 46 x 1800	
	50194	12 x 46 x 1800	6		52291	21 x 46 x 2400	
	50195	12 x 46 x 2400	6				
	50294	12 x 71 x 1800	4	34mm Thick PSE Handy F			
	50295	12 x 71 x 2400	4	Whitewood Pine	52994	34 x 34 x 1800	
	50394	12 x 96 x 1800	3		52995	34 x 34 x 2400	
	50395	12 x 96 x 2400	3		52998	34 x 34 x 3000	
	'	'			53090	34 x 46 x 1800	
19mm Thick PSE Handy P	ack				53091	34 x 46 x 2400	
Whitewood Pine	51492	19 x 19 x 1800	12		53191	34 x 71 x 2400	
	51493	19 x 19 x 2400	12		53291	34 x 96 x 2400	
	51595	19 x 34 x 1800	8				
	51596	19 x 34 x 2400	8	46mm Thick PSE Handy F	46mm Thick PSE Handy Pack		
	51599	19 x 34 x 3000	8	Whitewood Pine	53390	46 x 46 x 1800	
	51695	19 x 46 x 1800	6		53391	46 x 46 x 2400	
	51696	19 x 46 x 2400	6		53394	46 x 46 x 3000	
	51699	19 x 46 x 3000	6		53491	46 x 71 x 1800	
	51790	19 x 71 x 1800	4		53490	46 x 71 x 2400	
	51791	19 x 71 x 2400	4		53494	46 x 71 x 3000	
	51794	19 x 71 x 3000	4	-	53590	46 x 96 x 2400	
	51890	19 x 96 x 1800	3		53593	46 x 96 x 3000	
	51891	19 x 96 x 2400	3				
	51896	19 x 96 x 3000	3				
	51990	19 x 145 x 1800	3				
	51991	19 x 145 x 2400	3				
	51996	19 x 145 x 3000	3				
	57218	19 x 185 x 1800	1				
	57224	19 x 185 x 2400	1				
		1					

# Register for an online account

19 x 185 x 3000

57230

Register for an online account with at richardburbidge.com and you'll benefit from our trade support including:

- Easy online ordering
- Bespoke quotes
- Trade prices
- Payment terms
- Real-time stock levels
- Download imagery\*
- Marketing support

Scan here to register for an online account



\*feature is coming soon

#### Solid Redwood Pine Boards & Sawnwood

#### Solid pine boards



#### Sawnwood

	Product code	Size (mm)	Pack qty
19mm Sawnwood	70083	19 x 38 x 1800	10
	70084	19 x 38 x 2400	10
19mm Treated Sawnwood	70116	19 x 38 x 1800	10
	70117	19 x 38 x 2400	10
22mm Sawnwood	70092	22 x 75 x 2400	5
	70094	22 x 100 x 2400	5
	70096	22 x 150 x 2400	5
25mm Sawnwood	70731	25 x 25 x 2400	10
	70089	25 x 50 x 1800	10
	70090	25 x 50 x 2400	10
25mm Treated Sawnwood	70468	25 x 38 x 1800	6
	70469	25 x 38 x 2400	6
	70470	25 x 50 x 1800	6
	70471	25 x 50 x 2400	6
35mm Sawnwood	70732	35 x 35 x 2400	6
45mm Sawnwood	70099	45 x 45 x 3000	4
45mm Treated Sawnwood	70472	45 x 45 x 1800	4
	70473	45 x 70 x 1800	3
	70474	45 x 95 x 1800	2
47mm Sawnwood	70098	47 x 50 x 2400	4
	70101	47 × 75 × 2400	3
	70104	47 × 100 × 2400	2
47mm Treated Sawnwood	70119	47 × 50 × 2400	4
	70122	47 × 75 × 2400	3
	70125	47 × 100 × 2400	2
CLS Treated	70137	38 x 63 x 2400	1
	70138	38 x 89 x 2400	1









Above: Solid pine boards used to make shelves, wall panels, furniture and architectural furniture

